Submission of a report on intra-Community supply (Forms VD, VDP and VDA) in the e-MTA

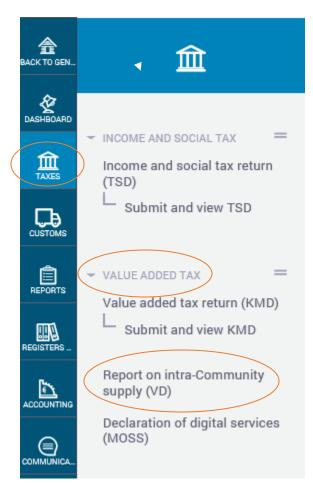
Report on intra-Community supply (Form VD)

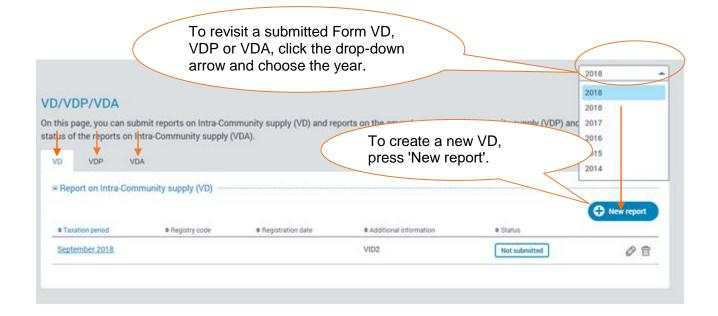
Report on the amendment of intra-Community supply (Form VDP)

Current state of report on intra-Community supply (Form VDA)

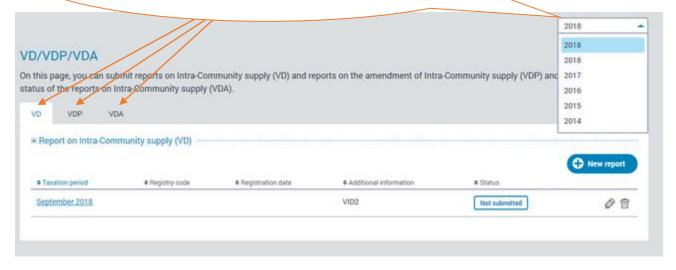
Report on intra-Community supply (Form VD)

Log in to the e-MTA and choose 'Taxes' > 'Value added tax' > 'Report on intra-Community supply (VD)'.

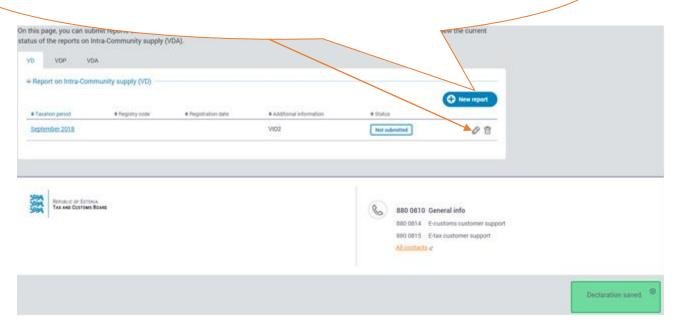


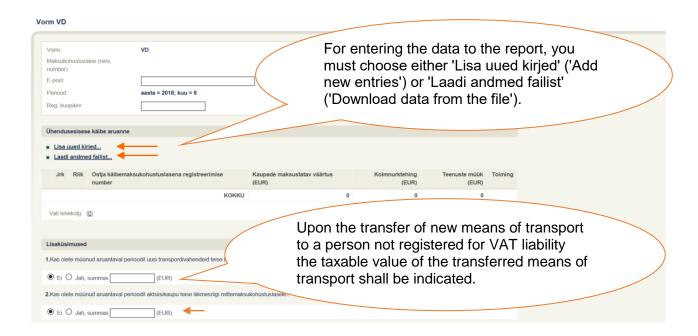


Please choose 'VD' or 'VDP' and hereupon the year, when you submitted VD or VDP report you wish to revisit. Or choose 'VDA', which always shows the last state.

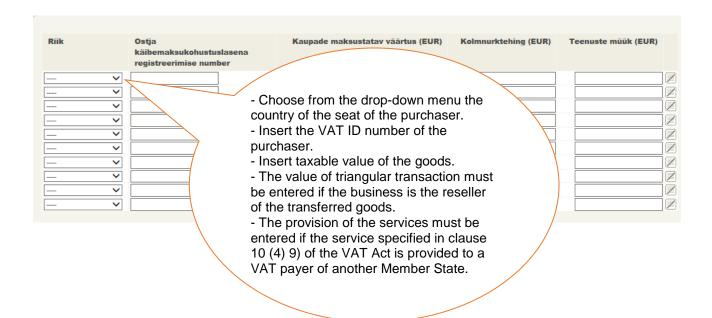


When you have pressed 'New report' to create a new VD, you can see the message 'Declaration saved' in the screen. It means that the declaration has been created for entering the data. For entering the data, please press on the pencil icon.

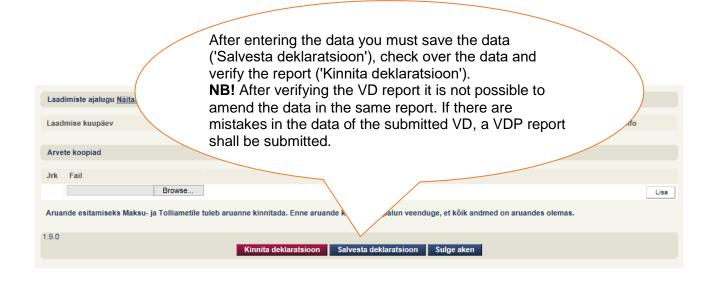






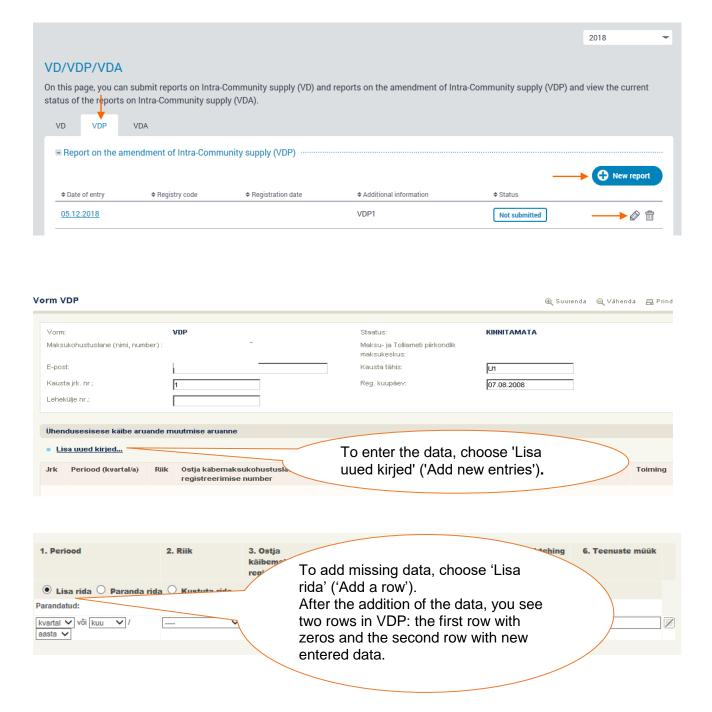


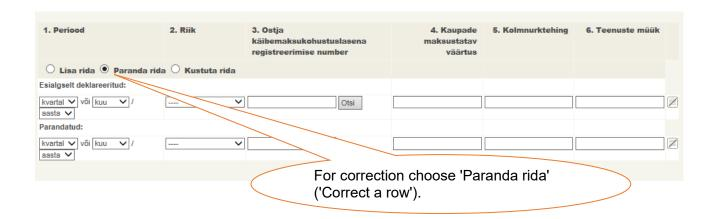
Remark: Data is possible to add by 10 entries. If it's necessary to add additional entries, you must save the existing entries pressing 'Salvesta' ('Save') and after that choose in the main form of declaration again 'Lisa uued kirjed...' ('Add new entries').

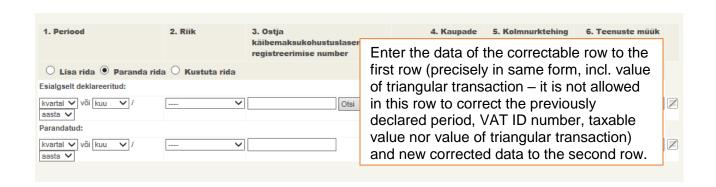


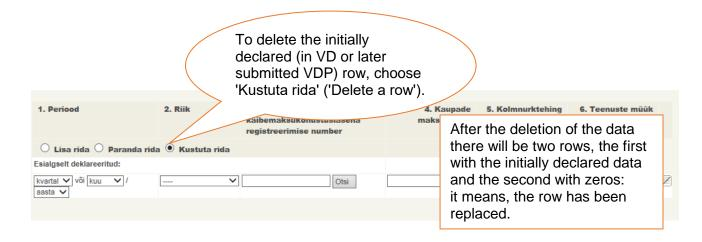
Report on the amendment of intra-Community supply (Form VDP)

If it is necessary to amend the data in a VD report, the report on the amendment of intra-Community supply (VDP) shall be submitted. It is possible to correct entries, declared in VD reports of different periods, in the same report on the amendment.

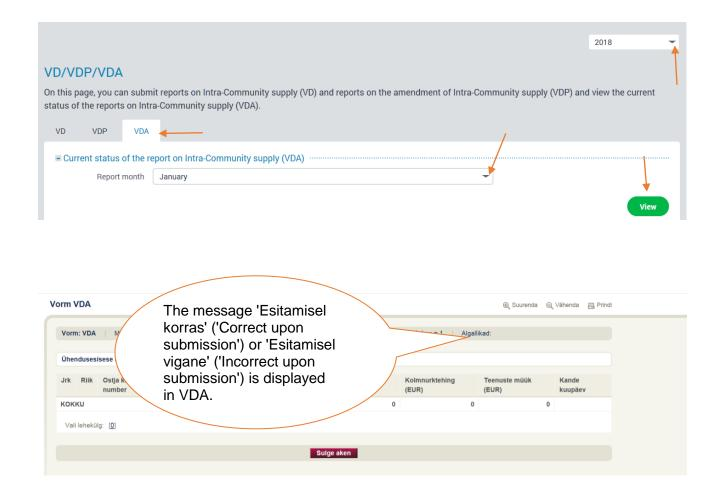








Current state of report on intra-Community supply (Form VDA)



Thank you for successfully submitted reports!